Obesity amongst Medical Students - A Cross-Sectional Comparative Study from Lahore, Pakistan, 2022

ROZINA SHAHADAT KHAN¹, SUNAIR SIDDIQUE KHAN², ROMAISA SIDDIQUE³ ¹Health Department Punjab ²Coventry University, United Kingdom ³Lahore School of Economics, Lahore, Pakistan Correspondence to Rozina Shahadat Khan, Email: dr.rozinakhan @live.com, Cell: 03371429776

ABSTRACT

Background: Doctors wellbeing not only affects them but also it has strong impact on their surroundings as they are considered as role models in community.

Aim: To assess the magnitude and any overtime change of obesity among the medical students.

Methods: This study was conducted at Ameer Ud Din Medical College Lahore from February to April 2022. Informed verbal consent was taken from 159 students selected through simple Random sampling that agreed and were not having any health ailments like ascites or edema artificially increasing body weight and hormonal disorders. Analysis was done using SPSS v 23. **Result:** Based on BMI cut-off for Asians 21.38% medical students had BMI ≥25.0 kg/m2, 8.18% were underweight and all females. Significantly greater numbers of males were obese (BMI ≥25) as compared to females 25% (11 of 44) vs. 20% (23 of 115) and as well as in severe obese category (BMI ≥30) 11.36% (5 of 44) for male vs. 3.5% (4 of 115) females.

Conclusion: Medical students have comparatively lesser prevalence than general public and this has improved over the passage of time and in comparison of similar population of the other province but has shown both increase in Pre-obesity prevalence and under nutrition trend in female medical students demanding to search the possible factors for this double burden Malnutrition among female medical students.

Keywords: Obesity, Prevalence, MBBS Students.

INTRODUCTION

Malnutrition a double burden disease occurs as a result of deficient (under nutrition) or excessive intake (over nutrition) of nutrients resulting in health problems at all levels of the populatio¹. Over nutrition can end up into overweight and obesity. Accumulation of excessive amount of fat that enhances the risk of medical ailments and untimely death^{2,3}.

Fat accumulation or adipocyte dysfunction leads to metabolic changes and enhances the risk of chronic diseases and malignancy. World Health Organization (WHO) and the National Institute of Health (NIH) uses Body mass index (BMI) which is weight in kg/ height in m2 index^{4,5} for Classification of overweight and obesity in adults. A BMI range of 25 to 29.9 is considered as overweight while a BMI \geq 30 as Obesity which is further divided into Class I–III with the exception of China and Japan using a BMI of 28 and 25 kg/m2 for cut-off respectively. So WHO has used a BMI > 27.5 kg/m2 as cutoff for Asians considering the evidence of risks of adiposity-related issues in Asians even at lower BMIs². Childhood Obesity⁶ have a propensity to persist in adulthood with the chances that approximately three-quarters of obese children will retain the disease trend during adulthood^{7,8}.

Homeostatic, hedonic, and cognitive control systems are regulatory feedback process and their extensive interaction is involved within and across individual's intake of energy and its expenditure. So all 3 systems and their interactions should be considered for understanding complex eating behavior⁹. Interaction between environmental influences and genetic predisposition to weight gain also results in obesity¹⁰ but many behavioral issues attributed to obesity are controllable^{11,12}. But depends upon your perceived importance of health specifically in relation to exercise behavior^{13,14}. Enhancing the availability and access of healthier foods along with behavior change implementation and regulatory interventions can reduce Fast food consumption ending up in overweight and¹⁵.

Obesity which is one of the most prominent health threats globally¹⁶ is a serious risk factor for chronic diseases, such as type 2diabetes mellitus, Hypertension, cardiovascular diseases, some types of cancer^{17.18}. Even poorer performance in physical fitness index has been shown by Underweight, overweight and obese

Received on 05-05-2022 Accepted on 15-09-2022

students in comparison to healthy normal weight students¹⁹. Healthy Dietary habits are of significant importance for the health of college students especially Medical students who are expected to have healthier dietary habits and ideal body weight and BMI but study has shown Inadequate food preference with unhealthy dietary habits in spite of satisfactory nutritional awareness^{20,21}. Obesity has affected 400 million person all over the world²². Pakistan is a developing country and also facing double burden as a result of under nutrition and over nutrition, According to WHO around 26% women while just 19% of the men are obese in Pakistan with urban population more affected comparative to rural. Obesity is also growing at a faster pace in youth²³. Based on BMI cut-off for Asians study from Multan, Pakistan has shown that 24.55% were underweight while 46% of the people were overweight and obese^{24,25}. Physical fitness index has indicated poor performance by Underweight, overweight and obese students than normal weight students¹⁹. In spite of high prevalence of obesity and related economic burden, it is not being prioritized in medical schools curricula²⁶⁻²⁸.

A study from Sudan has shown 22.2% overweight and 6.5% obese medical students²⁹ while according to another study 31% were overweight or obese and 5% were underweight³⁰. According to a study conducted among medical students of Lahore 21% students had BMI ≥25.0 kg/m2 with 30.5% males and 16% females³¹.. According to results of a study from Karachi medical colleges the mean ± SD BMI of the study population remained 21.717±4.33 kg/m2, 26.5% were underweight with BMI < 18.5, 40.2% were normal weight with BMI between 18.5 and 24.9, 14.8% were pre-obese with BMI between 25 and 29.9, 11.9% had obesity class I with BMI between 30.0 and 34.9, and 6.5% had obesity class II with BMI between 35.0 and 39.9 and none had BMI beyond 39.9³². High prevalence of Obesity across the globe especially amongst the physicians can have negative implications for patients³³ Doctors wellbeing not only affects them but also it has strong impact on their surroundings as they are considered as role models in community.

This study has been designed to assess the magnitude and any overtime change of obesity among the medical students.

METHODOLOGY

This study was conducted among Ameer Ud Din Medical College students, Lahore from February to April 2022. The study design

was Cross sectional comparative. Informed verbal consent was taken from 159 students selected through simple Random sampling that agreed and were not having any health ailments like ascites or edema artificially increasing body weight or hormonal disorders. Data was gathered using structured Performa consisting of different variables like name, age, sex, height and weight. The response rate remained 100%. Respondents were classified on the basis of both international and WHO cut-off points for Asians. **Operational Definitions: Height:** distance from the ground to the

highest point of standing person. Weight: measured with a minimum of clothing using an electronic scale (34). BMI Body mass index (BMI) which is weight in kg/ height in m2 index used to calculate nutritional status of an individual³⁵.

Classification BMI	kg/m^2	
Severely underweight	<16.50	
Underweight	<18.50	
Normal Range	18.5-24.9	
Overweight	25-29.9	
Obese I:	30-34.9	
Obese II:	35-39.9	
Obese III:	>40.00	
WHO Asian-BMI classification ³⁶		
Classification BMI	kg/m^2	
Underweight	<18.50	
Normal Range	18.5-22.9	
Overweight	23-24.9	
Obese I:	25-29.9	
Obese II:	>30	

Data entry and analysis was done using SPSS software version 23. Frequency tables and Bar charts were used to present the data. BMI categories presented using Pie chart as percentages. Significance between two observed frequencies of male and female BMI were checked using Chi-square (p<0.05 was taken significant).

RESULTS

Out of 159 medical students included in study 96/159 (60.38%) were between the ages of 22-24 (Figure 1). with Median height of 165 cm, Median weight 57 kg and median BMI 21 kg/m2 . Female participants were 99/159 (62.26%) comparative to males which were 60/159 (37.74%) (Figure 2). Majority 112/159 (70.44%) students had normal BMI. Only 13/159(8.18%) were underweight and were all females Table 01. In our

study according to International BMI classification 70.44% students had normal BMI. However 15.72% were overweight, 03.77% were having obesity1, 1.89% had Obesity11 and 08.18% were underweight. Female students were 115/159(62.26%) out of which 79/115 (68.70%) were normal, 19/115(16.52%) Pre-Obese, 4/159(3.48%) Obese I and 13/159 (11.30%) were underweight. Male students were 44/159(37.74%) of which 33/44 (75%) were normal, 6/44(13.64%) were pre-obese, 2/44(4.55%) was obese-1 and 3/44(6.82%) obese-II. Based on BMI cut-off for Asians only 8.18% were underweight all female medical students and 21.38% medical students were in overweight and Obese category. Significantly larger numbers of males were obese having BMI ≥25 comparative to females 25% (11 of 44) vs. 20% (23 of 115) and as well as in severe obese category (BMI ≥30) 11.36% (5 of 44) for male vs. 3.5% (4 of 115) females.

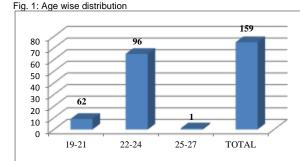


Fig. 2: Sex wise distribution %age

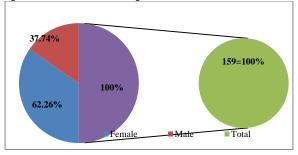
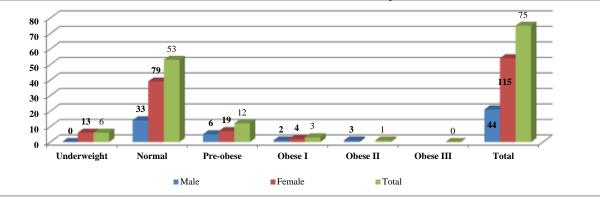


Table 1: Nutritional status based on BMI distribution for male and female Medical Students

BMI	Male Medical Students	Female Medical Students	Medical Students
<18.5 kg/m^2.	00.00(00.00%)	13.00 (11.30%)	13.00(8.18%)
18.5 to 24.9 kg/m^2	33.00 (75.00%)	79.00 (68.70%)	112.00(70.44%)
25 to 29.9 kg/m^2	06.00 (13.64%)	19.00 (16.52%)	25.00 (15.72%)
30 to 34.9 kg/m^2	02.00 (4.55%)	04.00 (03.48%)	06.00 (03.77%)
35 to 39.9 kg/m^2	03.00 (06.82%)	00.00 (00.00%)	03.00 (01.89%)
≥40 kg/m^2	00.00 (00.00%)	00.00 (00.00%)	00.00 (00.00%)-
Total	44.00 (100%)	115.00 (100%)	159.00 (100%)

Fig. 3: Nutritional status based on BMI distribution for male and female Medical Students according to WHO BMI International classification



DISCUSSION

Majority 112/159 (70.44%) medical students included in this study had normal BMI but 13/159(8.18%) were underweight and were all females higher than 5% according to another study conducted in medical studen³⁰. Comparison of male to female in less than 25 BMI categories has shown 75%:80% but 13/115(11.30%) female BMI falls below 18.5 (underweight) and 19/115(16.52%) were Pre-Obese with BMI 25 to 29.9 in accordance with the study on a double burden disease Malnutrition occurring as a result of deficient (under nutrition) or excessive intake (over nutrition) of nutrients resulting in health problems at all levels of the population¹. Based on BMI cut-off for Asians only 21.38% students had BMI ≥25.0 in accordance with the findings of a study conducted among medical students of Lahore³¹. According to international BMI 15.72% were overweight and 5.66% were obese which is far less than findings of Sudan Medical student statistics in which 22.2% overweight and 6.5% obese student²⁹ likewise findings of another study showing 31% overweight or obese³⁰ According to results of a study from Karachi medical colleges 26.5% were underweight far higher than current finding of 8.18%, same study has shown 40.2% normal weight students far less than current study finding of 70.44% , 14.8% were pre-obese lesser than current finding of 15.72%, 11.9% had fallen in class I far higher than current finding of 03.77% and 6.5% in obesity class II far higher than 1.89% but none had BMI beyond 39.9 in accordance with current finding³². According to a study conducted among medical students of Lahore 30.5% males and 16% females had BMI ≥25.0 in comparison to our findings of 25% (11 of 44) males vs. 20% (23 of 115) females with BMI ≥25³¹ reflecting more obesity in male comparative to females but comparatively lower obesity prevalence trend in males and increase in obesity prevalence trend in female medical students.

CONCLUSION

Medical students have comparatively lesser prevalence than general public and this has improved over the passage of time and in comparison of similar population of the other province but has shown both increase in Pre-obesity prevalence and under nutrition trend in female medical students demanding to search the possible factors for this double burden Malnutrition among female medical students.

Conflict of interest: Nil

REFERENCES

- Bischoff SC, Boirie Y, Cederholm T, Chourdakis M, Cuerda C, Delzenne NM, et 1. al. Towards a multidisciplinary approach to understand and manage obesity and related diseases. Clinical nutrition. 2017;36(4):917.
- 2 Fock KM, Khoo J. Diet and exercise in management of obesity and overweight. Journal of gastroenterology and hepatology. 2013;28:59-63.
- 3. Lucan SC, DiNicolantonio JJ. How calorie-focused thinking about obesity and related diseases may mislead and harm public health. An alternative. Public Health Nutrition. 2015;18(4):571-81.
- 4
- Cuerda C, Schneider SM, Van Gossum A. Clinical nutrition education in medical schools: results of an ESPEN survey. Clinical nutrition. 2017;36(4):915-6. Eslami O, Shahraki M, Shahraki T. Obesity Indices in relation to Lipid Abnormalities among Medical University Students in Zahedan, South-East of 5. Iran. International journal of preventive medicine. 2019;10:15.
- 6. Lee S, Smith ML, Kromann L, Ory MG. Medical Students and Childhood Obesity: Health Disparity and Implication for Education. International journal of environmental research and public health. 2019;16(14).
- Foo L, Vijaya K, Sloan R, Ling A. Obesity prevention and management: S ingapore's experience. obesity reviews. 2013;14:106-13. 7
- 8. Guseman EH, Beverly EA, Whipps J, Mort S. Foundational knowledge regarding childhood obesity: a cross-sectional study of medical students. BMC public health. 2019;19(1):1251
- Hall KD, Hammond RA, Rahmandad H. Dynamic interplay among homeostatic, 9. hedonic, and cognitive feedback circuits regulating body weight. American journal of public health. 2014;104(7):1169-75.

- 10. Purnell JQ. Definitions, classification, and epidemiology of obesity. Endotext [Internet]. 2018. Fang V, Gillespie C, Crowe R, Popeo D, Jay M. Associations between medical
- 11. ents' beliefs about obesity and clinical counseling proficiency. BMC obesity 2019:6:5
- 12. van Woerden I, Hruschka D, Brewis A, Schaefer DR, Bruening M. First-year college students' weight change is influenced by their randomly assigned roommates' BMI. PloS one. 2020;15(11):e0242681.
- Hsu WC, Chiang CH. Effect of BMI and Perceived Importance of Health on the 13. Health Behavior of College Students: Cross-Sectional Study. Journal of medical Internet research. 2020;22(6):e17640.
- Pilcher JJ, Erikson DN, Yochum CA. Fighting the Freshman Fifteen: Sleep, 14. Exercise, and BMI in College Students. American journal of health promotion : AJHP. 2021:35(4):580-3
- Ahmed J, Alnasir F, Jaradat A, Al Marabheh AJ, Hamadeh RR. Association of Overweight and Obesity with High Fast Food Consumption by Gulf Cooperation 15. Council Medical Students. Ecology of food and nutrition. 2019;58(5):495-510.
- Aslani A, Faraji A, Allahverdizadeh B, Fathnezhad-Kazemi A. Prevalence of obesity and association between body mass index and different aspects of 16 lifestyle in medical sciences students: A cross-sectional study. Nursing open. 2021;8(1):372-9.
- 17. Ataey A, Jafarvand E, Adham D, Moradi-Asl E. The relationship between obesity overweight, and the human development index in world health organization eastern mediterranean region countries. Journal of Preventive Medicine and Public Health. 2020;53(2):98. Kamrul-Hasan AB, Chanda PK, Aalpona FZ, Ahsan A, Fatima M, Mahboob RN,
- 18. et al. Frequency of Dysglycemia and Obesity among Undergraduate Students of a Medical College of Bangladesh. Mymensingh medical journal : MMJ. 2020;29(3):539-44.
- Chen X, Cui J, Zhang Y, Peng W. The association between BMI and health 19. related physical fitness among Chinese college students: a cross-sectional study. BMC public health. 2020;20(1):444.
- 20. Alhazmi A, Aziz F. Dietary assessment and its awareness in female students from different Health Departments: unhealthy diet with normal BMI. Journal of public health research. 2020;9(3):1799.
- 21. Anderson AS, Good DJ. Self-perceptions of critical thinking skills in university students are associated with BMI and exercise. Journal of American college Alhashemi M, Mayo W, Alshaghel MM, Brimo Alsaman MZ, Haj Kassem L.
- 22. Prevalence of obesity and its association with fast-food consumption and physical activity: A cross-sectional study and review of medical students' obesity rate. Annals of medicine and surgery. 2022;79:104007.
- Obesity in Pakistan The Alarming Stats 2017 2018. nutright 23.
- Tanzil S, Jamali T. Obesity, an emerging epidemic in Pakistan-a review of evidence. J Ayub Med Coll Abbottabad. 2016;28(3):597. 24.
- Asghar A, Shah AM, Hussain AA, Tahir A, Asghar H. Frequency of pre-obesity and obesity in medical students of Karachi and the predisposing lifestyle habits. 25 Cureus. 2019;11(1).
- Butsch WS, Kushner RF, Alford S, Smolarz BG. Low priority of obesity education 26. leads to lack of medical students' preparedness to effectively treat patients with obesity: results from the U.S. medical school obesity education curriculum benchmark study. BMC medical education. 2020;20(1):23.
- 27. Katz NJ, Lovrics O, Zevin B. A Canadian survey of medical students and undergraduate deans on the management of patients living with obesity. BMC medical education. 2022;22(1):562.
- Mahmood S, Perveen T, Najjad M, Yousuf N, Ahmed F, Ali N. Overweight and 28. Obesity among Medical Students of Public Sectors Institutes in Karachi. Pakistan J Obes Wt Loss Ther. 2013;3(157):2.
- 29. Yousif MM, Kaddam LA, Humeda HS. Correlation between physical activity eating behavior and obesity among Sudanese medical students Sudan. BMC nutrition. 2019;5:6.
- 30. Perez-Cornejo P, Corral-Fernandez NE, Guzman-Hernandez ML, Gopalan C Nutrition education on obesity and diabetes to medical students. Advances in physiology education. 2021;45(2):217-23.
- Khan ZN, Assir MZK, Shafiq M, Jabeen A, High prevalence of preobesity and 31. obesity among medical students of Lahore and its relation with dietary habits and physical activity. 2016;20(2):206. Indian journal of endocrinology and metabolism
- 32 Asghar A, Masood Shah A, Ali Hussain A, Tahir A, Asghar H. Frequency of Preobesitv and Obesitv in Medical Students of Karachi and the Predisposing Lifestyle Habits. Cureus. 2019;11(1):e3948.
- Essel KD, Fotang J, Deyton L, Cotter EW. Discovering the Roots: A Qualitative Analysis of Medical Students Exploring Their Unconscious Obesity Bias. 33. Teaching and learning in medicine. 2022:1-14.
- Merad-Boudia HN, Bereksi-Reguig K. Assessment of Risk of Malnutrition in Elderly Hypertensive Patients with or without Associated Cardiovascular Risk 34. Factors Living at Home (West Algeria) Sidi-Bel-Abbès. International Journal of Clinical Medicine. 2016;7(2):144-68.
- Mehmood Y, Al-Swailmi FK, Al-Enazi SA. Frequency of obesity and 35. comorbidities in medical students. Pakistan journal of medical sciences. 2016;32(6):1528.
- 36. Weir CB, Jan A. BMI classification percentile and cut off points. 2019.
- 37. Girdhar S, Sharma S, Chaudhary A, Bansal P, Satija M. An epidemiological study of overweight and obesity among women in an urban area of North India. Indian journal of community medicine: official publication of Indian Association of Preventive & Social Medicine. 2016:41(2):154